## Current health challenges in children and adolescents

What can we do to recognize these and educate families

#### A little about me

- Born and raised in Reno/Sparks
- UNR/UNSOM/Residency
- Family medicine with NNMG in Sparks

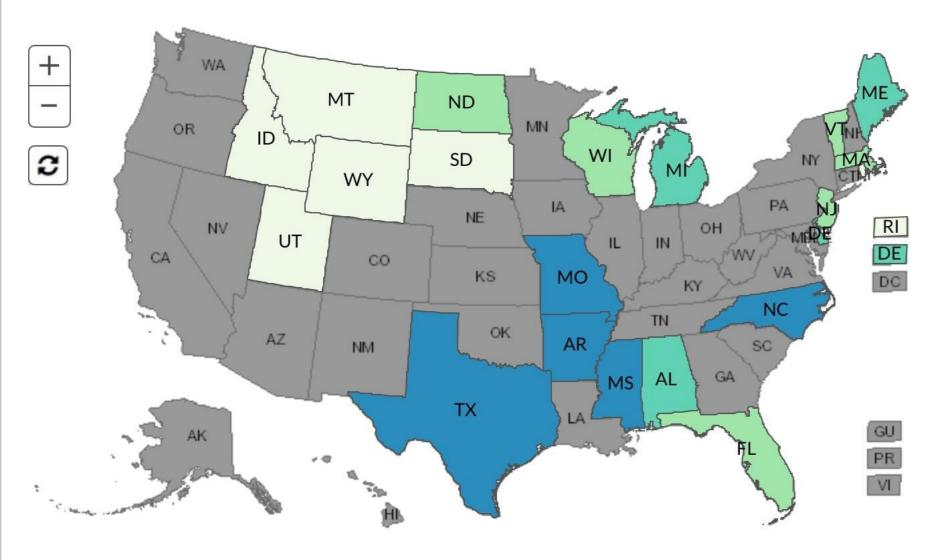



# Let's start with childhood obesity...

https://www.cbsnews.com/news/us-obesityproblem-isnt-budging/

View by	Total	V
Year	2001	

2001
Percent of students in grades 9-12 who have obesity †
View by: Total



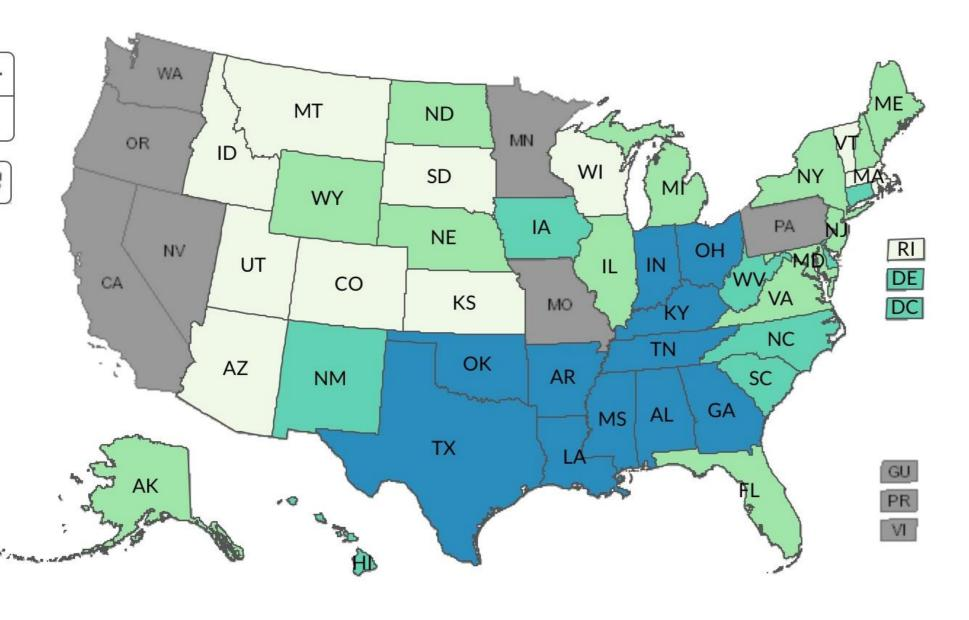


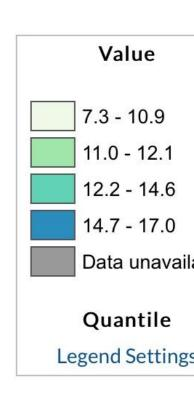
† Obese is defined as body mass index (BMI)-for-age and sex  $\geq$ 95th percentile based on the 2000 CDC growth chart; BMI was calculated from self-reported weight and height (weight [kg]/ height [m²]).

Data Source: Youth Risk Behavior Surveillance System (YRBSS)

View by	Total	V
Year	2011	

2011
Percent of students in grades 9-12 who have obesity †
View by: Total



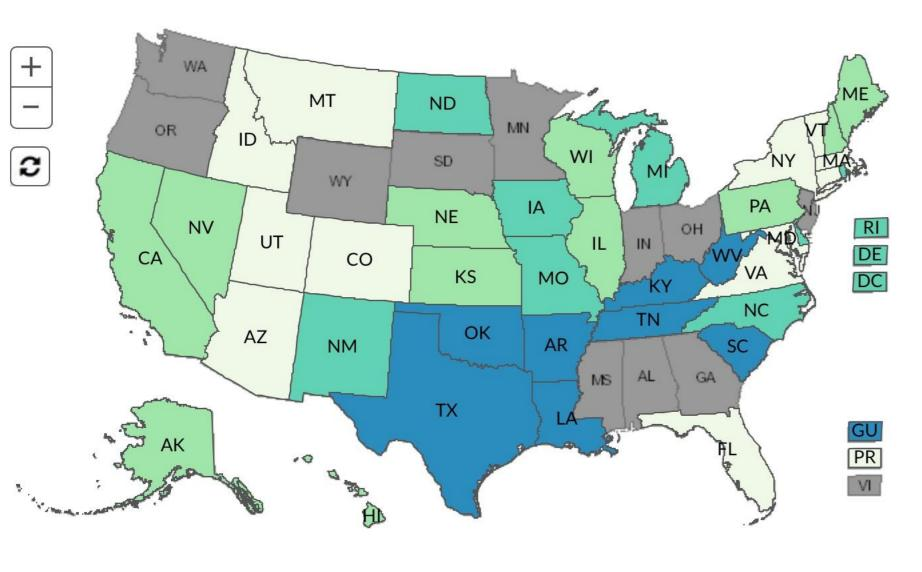



se is defined as body mass index (BMI)-for-age and sex  $\geq$ 95th percentile based on the 2000 CDC growth chart; BMI was calculated from self-reported weight and heigh [ght [kg]/ height [m²]).

Source: Youth Risk Behavior Surveillance System (YRBSS)

View by	Total	$\vee$
Year	2017	

2017
Percent of students in grades 9-12 who have obesity †
View by: Total





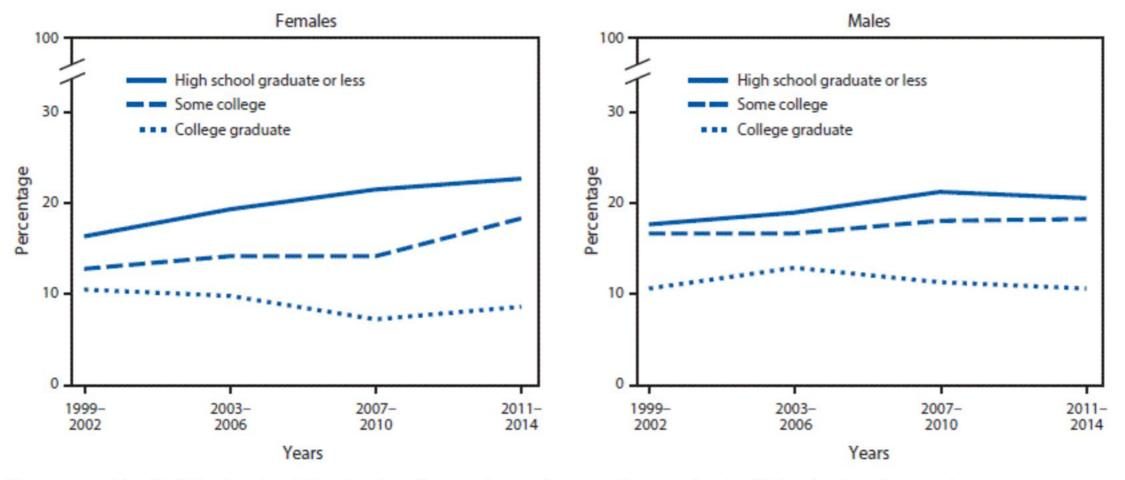
Obese is defined as body mass index (BMI)-for-age and sex  $\geq$  95th percentile based on the 2000 CDC growth chart; BMI was calculated from self-reported weight and height (weight [kg]/ height [m²]).

ata Source: Youth Risk Behavior Surveillance System (YRBSS)

- Prevalence of obesity decreased with increasing level of education for head of household ages 2-19
- It also decreased among increasing income

FIGURE 2. Trends\* in prevalence of obesity among youths (persons aged 2–19 years), by education level of head of household — National Health and Nutrition Examination Survey, United States, 1999–2002 through 2011–2014





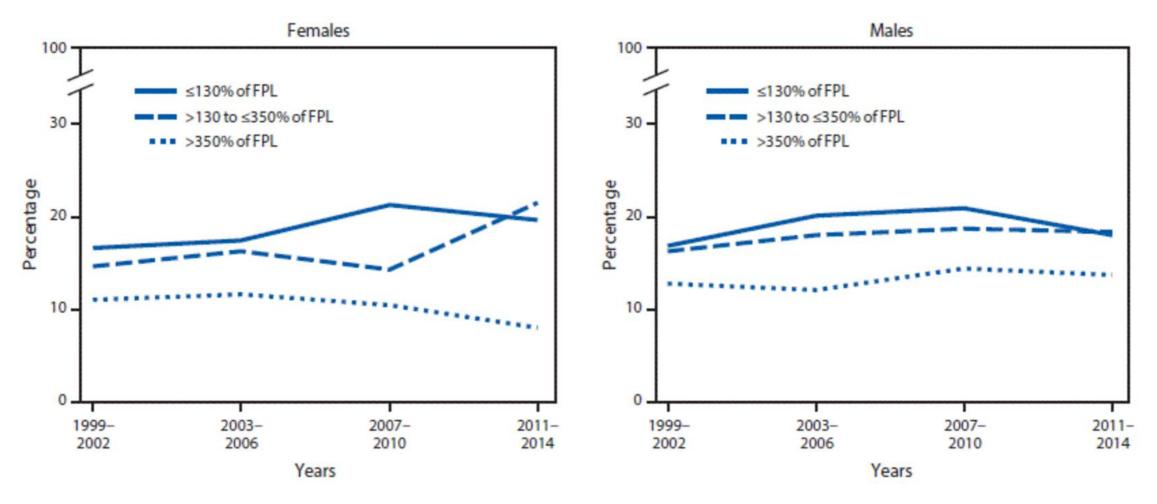
<sup>\*</sup> Linear trend (p<0.05) for females, high school graduate or less and some college, and males, high school graduate or less.

The figure above is a line graph showing trends in prevalence of obesity among youths (persons aged 2–19 years), by education level of head of household, in the United States, from 1999–2002 through 2011–2014.

Ogden CL, Carroll MD, Fakhouri TH, et al. Prevalence of Obesity Among Youths by Household Income and Education Level of Head of Household — United States 2

FIGURE 1. Trends\*,† in obesity prevalence among youths (persons aged 2–19 years), by household income – National Health and Nutrition Examination Survey, United States, 1999–2002 through 2011–2014





Abbreviation: FPL = federal poverty level.

The figure above is a line graph showing trends in obesity prevalence among youths (persons aged 2–19 years), by household income, in the United States, from 1999–2002 through 2011–2014.

Ogden CL, Carroll MD, Fakhouri TH, et al. Prevalence of Obesity Among Youths by Household Income and Education Level of Head of Household — United States 2

<sup>\*</sup> Linear trend (p<0.05) for females  $\leq$ 130% of FPL, >130% to  $\leq$ 350% of FPL.

<sup>&</sup>lt;sup>†</sup> Quadratic trend (p<0.05) for males ≤130% of FPL.

### Why is this a problem?

- Obese children are more likely to be teased and have lower self esteem
- Higher risk of health problems
- More likely to be overweight or obese as adults

#### What can we do?

- Studies have shown improving school lunch quality/health helps
- http://www.saladbars2schools.org
- Encourage participation in physical activities
- Model healthy behavior



# Depression and suicide risk

https://www.nbcnews.com/health/kidshealth/generation-risk-america-s-youngestfacing-mental-health-crisis-n827836

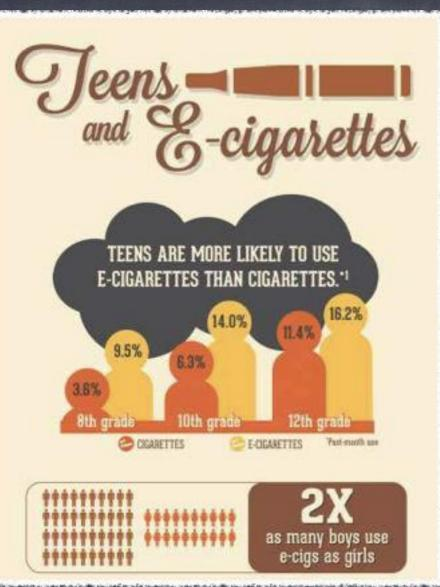
- Suicide is the second leading cause of death in people age 15-24
- The number of suicides in teenage girls 10-14 tripled between 1999 and 2014
- Social media, bullying, underlying psychiatric illness all part of cause

### Warning signs

- Suddenly dropping grades
- Verbalizing "you don't have to worry about me much longer" or "I'd be better off dead"
- Violent outbursts
- Frequent physical complaints
- Change in hygiene
- Isolating from friends

#### Resources

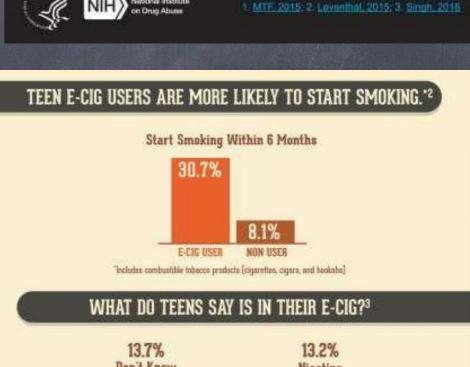
- Crisis TEXT number- "home" to 7757417421
- Reno crisis call center 775-794-8090, also has a texting service, text ANSWER to 839863
- Mobile crisis response team 775-688-1670
- Suicide prevention hotline 1-800-273-8255

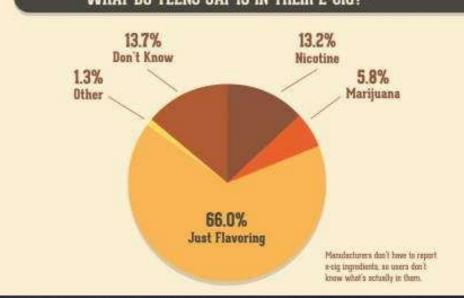


#### Vaping

https://abc.go.com/playlists/PL551264444/video/VDKA5298842

# HIGH TEEN EXPOSURE TO E-CIG ADVERTISING 7 in 10 exposed to ads 52.8% 56.3% 35.8% 42.9% 34.1% 38.4% 25.0% NEWSTRATE & HIGH SCHOOL STURENTS HIGH SCHOOL STURENTS





- Surgeon general has issued a warning regarding ecigs
- Use increased 900% from 2011-2015
- 20.8% use among high school students in 2018
- 1 in 20 middle school students vape
- Nicotine aerosol is NOT harmless

Reduced vapor Reduced odor Easily Concealable



- http://www.scholastic.com/youthvapingrisks
- Tar wars

## Questions?